

## VALVE AND FLOW CONTROL SPECIALISTS SERVICE AND RELIABILITY

## Lubricated Multi-port Tapered Plug Valves 3 Way and 4 Way ANSI 150 and ANSI 300

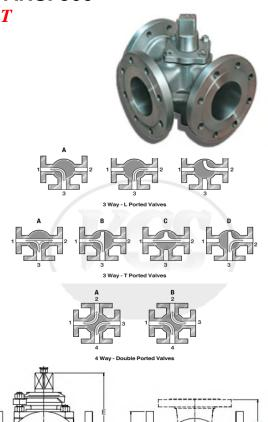
FIGURE NO. VPL-C150L-T VPL-C30L-T

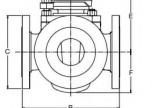
End Type:ANSI FlangedMaterial:A105 / A216 WCB SteelSize Range:1/2" (DN15) - 8" (DN200)

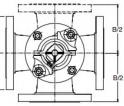
- ANSI 150 285 psi CWP
- ANSI 300 740 psi CWP
- Multi-port plug valves are long pattern.
- API 599 API6D- API6A.
- Bolted gland robust extended stem supported tapered plug.
- Plug valves do not "blend" product when operated as do ball valves.
- Pressure is transmitted to the plug through the shim so plug maintains correct position.
- Not reliant on soft seats like ball valves.
- Lubrication of the plug can be done in any position via top stem point.
- Lubricant grooves insulated from line leakage.
- Wrench operated.

## **Options**:

Materials A105 / WCB / LF2 / LCC. 4" to 8" gearbox operator







Size		NPS DN	1 25	1¹/₄ 32	1¹/₂ 40	2 50	21/2 65	3 80	4 100	5 125
FACE TO FACE	в	mm	165	200	220	267	267	300	350	390
FLANGE DIAMETER DIN PN 16	с	mm	115	140	150	165	185	200	220	250
FLANGE DIAMETER ANSI 150	с	mm	108	117	127	152	178	191	229	254
CENTER LINE TO TOP OF STEM	Е	mm	140	157	177	200	230	250	265	305
CENTER LINE TO BOTTOM OF BODY	F	mm	60	65	76	92	108	136	147	165
WEIGHT THREE WAY		kg	10	16	18	25	36	55	80	100
WEIGHT FOUR WAY		kg	14	20	22	30	42	65	95	120
WRENCH - LENGHT		mm	320	320	400	500	570	720	1010	1030

Uncontrolled document subject to change without notice

VALVE AND FLOW CONTROL SPECIALISTS Brisbane Sydney Melbourne Darwin E-mail sales@valveandflowcontrolspecialists.com